

2020 STUDENT SURVEY

ALCOHOL & DRUG MISUSE BY YOUTH IN HAMILTON COUNTY

The PreventionFIRST! (PF!) Student Survey is a youth survey administered every other year. Results of the Student Survey provide comprehensive descriptions of the self-reported drug use patterns of area youth. In addition to substance use/misuse, students are asked about gambling behaviors, school climate, and other factors associated with substance use/misuse. The following data is the results to the 2019-2020 survey cycle for Hamilton County, Ohio.

METHODOLOGY

14,362 seventh through twelfth grade students attending schools in Hamilton County, Ohio completed the localized version of the PRIDE questionnaire between October 2019 and November 2019. No surveys were conducted outside of the school building.

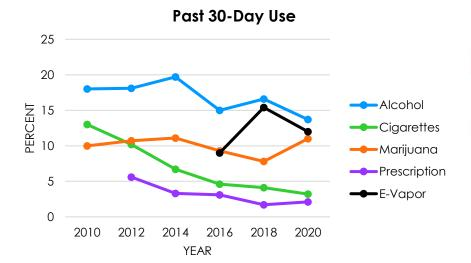
DEMOGRAPHICS

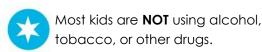
The racial/ethnic makeup of respondents is representative of the 7th-12th grade student population of the schools who participated in southwest Ohio.

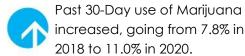
4 Key Measures of Substance Use/Misuse for Hamilton County

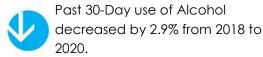
Measure	Alcohol	Tobacco	Marijuana	Prescription Drugs ¹	E-Vapor
Past 30-Day Use	13.7%	3.2%	11.0%	2.1%	12.0%
Perception of Harm ²	77.2%	84.4%	56.1%	83.4%	68.7%
Parental Disapproval ³	83.4%	92.8%	86.5%	94.1%	91.2%
Friend Disapproval ³	60.8%	78.0%	62.1%	86.2%	65.0%

¹Non-medical use ²Percent responding harmful or very harmful ³Percent responding that parent or friend feels behavior is wrong or very wrong









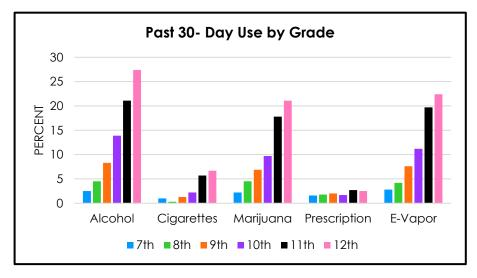
Key Contact:

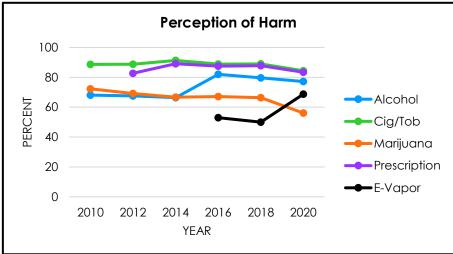
Sarah Sawmiller, Manager of Evaluation MPH, OCPS, CHES ssawmiller@prevention-first.org

ALCOHOL & DRUG MISUSE BY YOUTH IN HAMILTON COUNTY

2020 STUDENT SURVEY







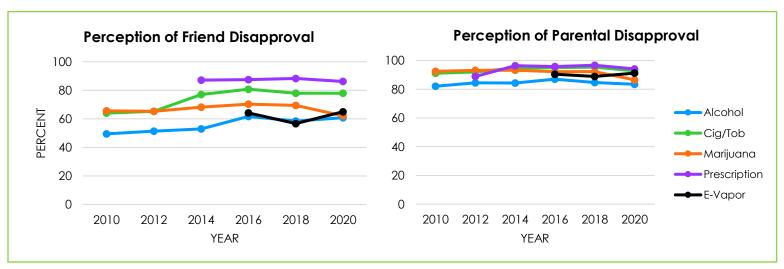
Age of First Use ranges from 13.2–14.5 years old.

34.9% of Students said they get 8 or more hours of **sleep** on an average school night.

Perception of Harm for Electronic Vapor Products increased by 18.7% from 2018 to 2020

54.4% of Students said that in general they feel **stressed** often/ a lot.

Alcohol and Electronic
Vapor Products are
perceived as most
available with 38.8% and
39.8% of students reported
them as fairly/very easy to
obtain.



ADDITIONAL INFORMATION

Visit: www.prevention-first.org for topic summaries & regional finding for 2000 - 2020

Special thanks to: Charles H. Dater Foundation · Hamilton County MHRSB · Interact for Health · Louis and Louise Nippert Charitable Foundation · Ohio MHAS · PRIDE Surveys, Inc · Robert and Adele Schiff Family Foundation · School Participants · SAMHSA Federal CARA Grant · City of Cincinnati · PNC Charitable Funds · Western and Southern Foundation · Drees Foundation · PF! Board of Trustees · Local member coalitions and other county organizations who facilitated and funded the implementation of this survey.